GLOBAL PUMP A MERSINO COMPANY

18GST GLOBAL STANDARD TRASH



pockets

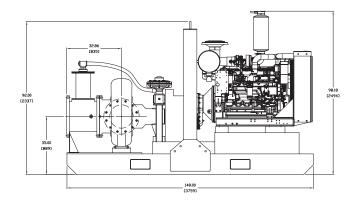
The Global Pump^{*} Standard Trash Pump is specifically designed to effectively handle a wide range of liquids from water to sewage and sludge that can contain solids and other material.

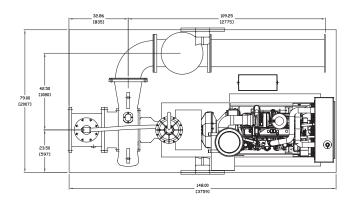
Global Standard Trash pumps provide a dependable, highly efficient solution. The model 18GST is capable of achieving maximum flows of 14,000 gpm (3,180 m³/h) and maximum total head of 135' (41 m) while handling solids up to 4.5" (114 mm) in diameter.

The standard 18GST is powered by a water-cooled, 6-cylinder diesel engine. Alternative drives are available, including other diesel engines or electric motor options.

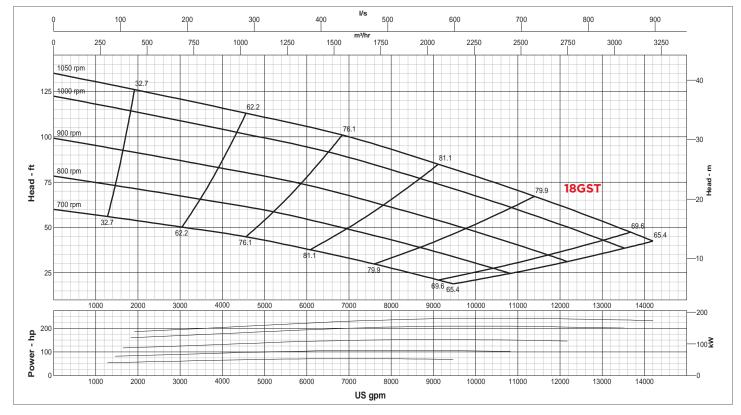
FEATURES	OPTIONS
Global Pump's rugged, heavy duty pumps are engineered specifically for portable application	Mechanical seal with glycol (biodegradable optional) quench allows the pump to start and run dry
Available with a diaphragm priming system	Global Pump's Environmental Box separates and silences air exhaust and returns liquid to the pump suction.
Non-return valve uses only a single moving part to allow full flow with minimal restriction	Fuel cubes for extended run times and/or remote location as required
Standard engine control panel provides preset emergency shutdown protection and allows the addition of automatic level control	Sound attenuated enclosure options
Fully guarded coupling	Hose racks, accessory containers and other custom features available as required
Pump casings are hydrostatically tested to 50 psig (345 kPa) above the peak casing design pressure	Wide range of suction and discharge fittings including Global Pump's own "QD" Quick Disconnect fittings and accessories
Skid-mounted formats with tie downs, lifting bail, and fork	

18GST GLOBAL STANDARD TRASH





SPECIFICATIONS	
Connections	18" x 14" (450 mm x 350 mm) ANSI Flanges
Max Pump Speed	1,050 rpm
Max Flow	14,000 gpm (3,180 m³/h)
Max Head	135' (41.1 m)
Max Static Priming Lift	28' (8.5 m)
Temperature Limit	160° F (70° C)
Solids Handling Capability	4.5" (114 mm)
Max Casing Pressure	125 psig (862 kPa)
Fuel Cell	5 gallon (18.9 liter) Test Tank
Dry Weight	15,200 lbs
PUMP MATERIAL	
Casing	Cast Iron (CD4MCu is an option)
Impeller	Cast Iron (CD4IMCu is an option)
Bearing Housing	Cast Iron
Bearing Lubrication	Grease
Shaft/Shaft Sleeve	Steel/FNC Treated Steel
Seal	Silicon Carbide on Silicon Carbide
Chassis/Fuel Cell	Steel
Non-Return Valve	Nitrile Fitted Cast Iron



GLOBAL PUMP

GLOBAL PUMP

10162 East Coldwater Road, Davison, MI 48423 Tel: 810.653.4828 Fax: 810.658.0632 **1.866.360.PUMP** www.globalpump.com

© 2019 Global Pump

Specifications reflect model pictured, and are subject to revision without notice. Global Pump is not liable for any consequential, incidental or indirect damages relating to these specifications.