## **GLOBAL PUMP** A MERSINO COMPANY

## 4GSH GLOBAL STANDARD HIGH HEAD



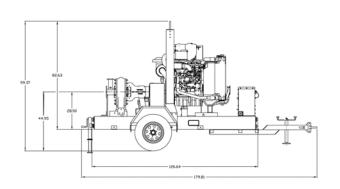
Global Pump<sup>®</sup> Standard High Head pumps are specifically designed to effectively handle a wide-range of liquids in applications such as liquid transfer, wash down, fire protection, fracking and jetting where high heads and pressure are required.

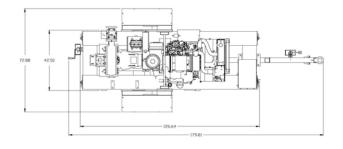
Global Pump Standard High Head pumps provide a dependable, highly efficient solution. The model 4GSH is capable of achieving maximum flows of 1380 gpm (313 m<sup>3</sup>/h)) and maximum total head of 433' (132 m), with solids handling up to 0.625" (15.9 mm) in diameter.

The standard 4GSH is powered by a water-cooled, 4-cylinder diesel engine. Alternative drives are available, including other diesel engines or electric motor options.

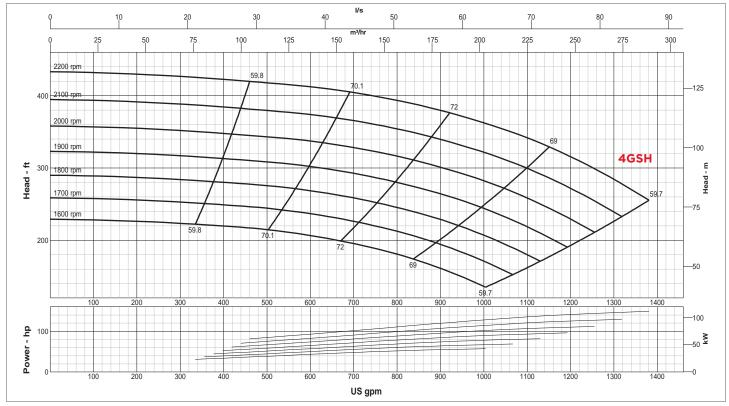
FEATURES	OPTIONS
Global Pump's rugged, heavy duty pumps are engineered specifically for portable application	Available with a variety of priming systems, including Global's Auto Prime® automatic priming system (compressor-fed venturi priming) or a diaphragm priming system
Non-return valve uses only a single moving part to allow full flow with minimal restriction	Mechanical seal with glycol (biodegradable optional) quench allows the pump to start and run dry
Standard engine control panel provides preset emergency shutdown protection and allows the addition of automatic level control	Global Pump's Environmental Box separates and silences air exhaust and returns liquid to the pump suction.
Fully guarded coupling	Fuel cubes for extended run times and/or remote location as required
Pump casings are hydrostatically tested to 50 psig (345 kPa) above the peak casing design pressure	Sound attenuated enclosure options
Highway trailer with integral fuel cell/chassis, lights, fenders, tie downs, lifting bail, front and rear jacks. Trailer brakes can be offered as required	Skid-mounted formats with tie downs, lifting bail, and fork pockets
	Hose racks, accessory containers and other custom features available as required
	Wide range of suction and discharge fittings including Global Pump's own "QD" Quick Disconnect fittings and accessories

## 4GSH GLOBAL STANDARD HIGH HEAD





Connections	4" x 3" (100 mm x 75 mm) ANSI Flanges
Max Pump Speed	2,200 rpm
Max Flow	1380 gpm (313 m³/h)
Max Head	433' (132 m)
Max Static Priming Lift	28' (8.5 m)
Temperature Limit	160° F (70° C)
Solids Handling Capability	0.625" (15.9 mm)
Max Casing Pressure	200 psig (1379 kPa)
Fuel Cell	109 gallons (413 liters)
Dry Weight	5,000 lbs
PUMP MATERIAL	
Casing	Cast Steel (CD4MCu is an option)
Impeller	CD4MCu
Bearing Housing	Cast Iron
Bearing Lubrication	Grease
Shaft	Stainless Steel
Seal	Silicon Carbide on Silicon Carbide
Chassis/Fuel Cell	Steel
Non-Return Valve	Nitrile Fitted Cast Iron



**SPECIFICATIONS** 

GLOBAL PUMP 10162 East Coldwater Road, Davison, MI 48423 Tel: 810.653.4828 Fax: 810.658.0632 1.866.360.PUMP www.globalpump.com

© 2019 Global Pump